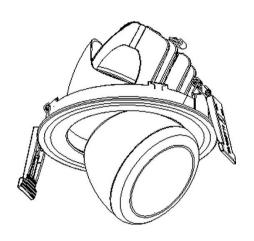
TARGETTI





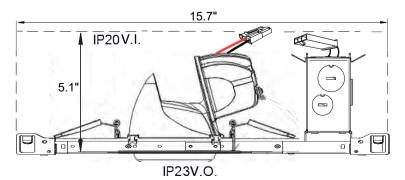
CLDL-A LARGE DOWNLIGHT





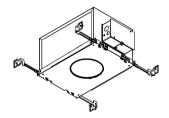


The luminaire shall, under no circumstances, be covered with insulating matting or similar material.





Please leave a copy of these instructions to the person responsible for the maintenance of the installation.

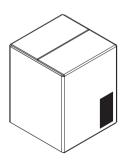


Before installing, confirm that appropriate Frame or Housing is included for project installation requirements and local building codes.



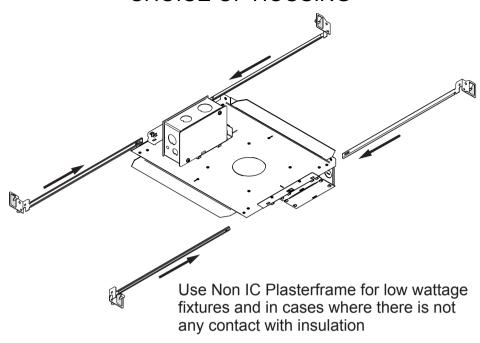
This fixture must be installed by a qualified electrician.

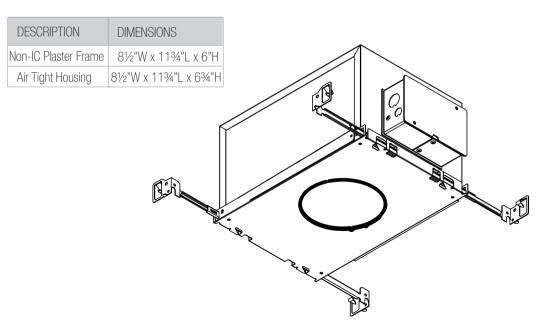
Targetti is not responsible if its fixtures are not installed according to local safety standards.



Keep the label of the original packing for eventual future claims

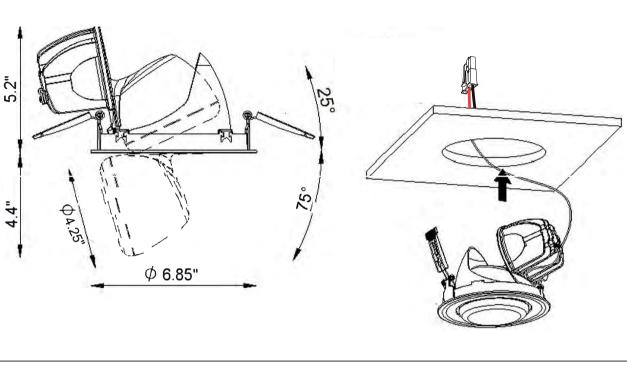
CHOICE OF HOUSING

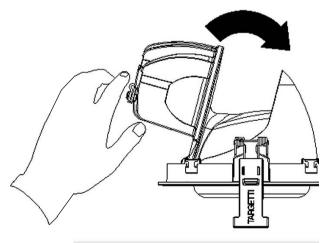


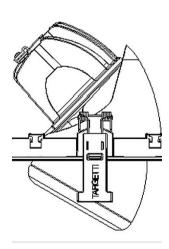


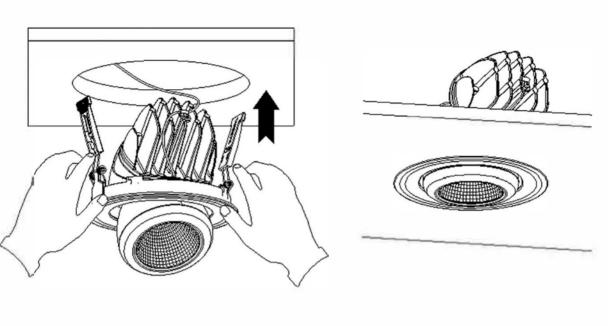
Use IC Housing for high wattage fixtures and in cases where insulation is present

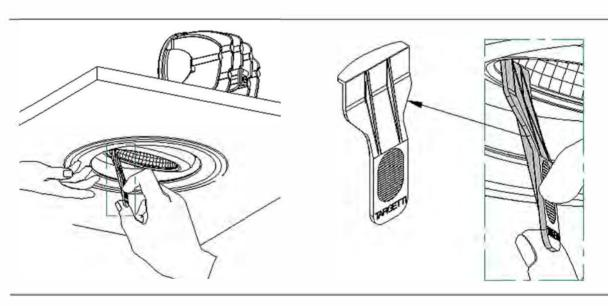
For connection to main power supply between fixture and driver, UL Listed Luminaire Quick Disconnects are factory attached.











Targetti USA - A Targetti Group Company - 3184-C Airway Ave. Costa Mesa, CA 92626 - Phone (714) 513-1991 - Email:targettiusa@targetti.com - www.targetti.us - 02.19.16 - Page 5 of 6

LENS ACCESSORIES

